chlock M

C&K BY Series

4 Tumbler Value Added Security Switchlocks



Features/Benefits

- Anti-static switch
- Removable lock core
- Latch pawl option
- Snap-together assembly

Typical Applications

- Computers
- Point-of-sale terminals
- Postal equipment



Specifications

CONTACT RATING: Q contact material: 4 AMPS @ 125 V AC or 28 V DC; 2 AMPS @ 250 V AC (UL/CSA). Low level models with gold plating available. See page M-26 for additional ratings.

ELECTRICAL LIFE: 10,000 make-and-break cycles at full load. CONTACT RESISTANCE: Below 10 m Ω typ. initial @ 2-4 V DC, 1 00 mA,for both silver and gold plated contacts.

INSULATION RESISTANCE: $10^9 \Omega$ min.

DIELECTRIC STRENGTH: 1,000 Vrms min. @ sea level.

INDEXING: 45° or 90°, 2-3 positions. Other functions available, consult Customer Service Center.

STATIC RESISTANCE: Anti-static models exceed 20 KV DC static resistance @ sea level, lock body to terminals.

NOTE: Any models supplied with Q, B or G contact material are RoHS compliant. For the latest information regarding RoHS compliance, please go to: www.ittcannon.com/rohs.

NOTE: Specifications and materials listed above are for switchlocks with standard options. For information on specific and custom switchlocks, consult Customer Service Center.

Materials

LOCK: 4 tumbler lock with positive detent. Shell-zinc alloy; Core-ABS plastic, black, std.; Facing-ABS plastic, black.

KEYS: Two nickel plated brass keys with code number. Plastic key cover, black.

SWITCH HOUSING: Glass filled polyester (UL 94V-0).

CONTACTS & TERMINALS: Q contact material: Copper, silver plated. See page M-26 for additional contact materials.

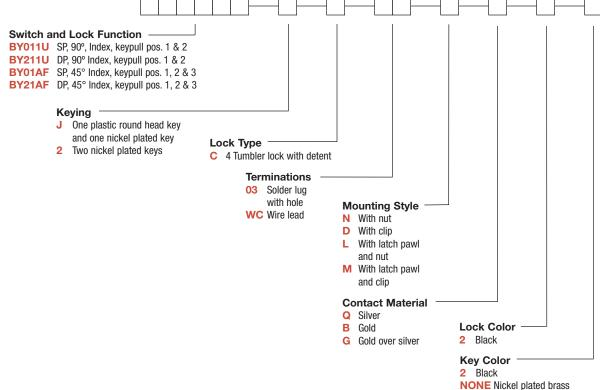
MOUNTING NUT: Zinc alloy.

MOUNTING CLIP: Steel, zinc plated.

TERMINAL SEAL: Epoxy.

Build-A-Switch

To order, simply select desired option from each category and place in the appropriate box. Available options are shown and described on pages M–23 through M–26. For additional options not shown in catalog, consult Customer Service Center.





Dimensions are shown: Inch (mm) Specifications and dimensions subject to change

C&K BY Series 4 Tumbler Value Added Security Switchlocks

SWITCH AND LOCK FUNCTION

			CONNECTED TERMINALS					
	NO. POLES	MODEL NO.	POS. 1	POS. 2	POS. 3	KEY PULL POSITIONS	LOCK CONFIGURATION	INDEXING
WITHOUT	SP DP	BY011U BY211U	8-1 8-1, 4-5	1-3 1-3, 5-7		Positions 1 & 2	POS. 1	90°
PAWL	SP DP	BY01AF BY21AF	8-1 8-1, 4-5	1-2 1-2, 5-6	2-3 2-3, 3-4	Positions 1, 2 & 3	P05.1	45°
Pos. 1 1.023 DIA. (5,99) Pos. 2 (5,59) (5,59) 1.023 DIA. (25,98¢) Pos. 2 (27,76) (3,28) Pos. 2 (5,59) (27,76) (27,76) (28,08) (27,76) (27,7								
WITH PAWL	SP DP	BY011U BY211U	6-7 6-7, 2-3	7-1 7-1, 3-5		Positions 1 & 2	POS. 1	90°
With Pawl 1.023 DIA. (25, 98a) 90 Indexing-2 positions with pawl Pos. 1: SP: 6-7, DP: 6-7, 2-3; Pos. 2: SP: 7-1, DP: 7-1, 3-5 Part number shown: BY011UJC03LQ22								

LEGEND

- = Detent Positions (45° or 90°)
- Exercise the second in these positions.



All models $_{\otimes}$ $\mbox{\bf M}^{\otimes}$ with all options when ordered with 'G' or 'Q' contact material.

TERMINAL NUMBERS



Terminal numbers molded on housing.



Dimensions are shown: Inch (mm) Specifications and dimensions subject to change



www.ittcannon.com

4 Tumbler Value Added Security Switchlocks

SWITCH AND LOCK FUNCTION

			COI	NNECTED TERMI	NALS			
	NO. POLES	MODEL NO.	POS. 1	POS. 2	POS. 3	KEY PULL POSITIONS	LOCK CONFIGURATION	INDEXING
WITH PAWL	SP DP	BY01AF BY21AF	8-1 8-1, 4-5	1-2 1-2, 5-6	7-8 7-8, 3-4	Positions 1, 2 & 3	P05.1	45°
With Pawl			-	-			-	Į.
CAM POS 2 1.193 (30,29) 22°30′ CAM POS 2 1.000 (25,40) CAM POS 1 POS. 2 1.003 DIA. (25,98ø) 1.023 DIA. (25,98ø) CAM POS 1 CAM POS 2 1.023 DIA. (25,98ø) CAM POS 1 CAM POS 2 1.020 (5,59) CAM POS 2 1.023 DIA. (25,98ø) CAM POS 1 CAM POS 2 1.024 DIA CAM POS 2 CAM POS 2 1.025 DIA CAM POS 2 CAM POS 2 1.026 CIP AVAILABLE. TERMINAL NUMBERS MOLDED ON HOUSING						.080 (2,03)		

- = Detent Positions (45° or 90°)
- = Key pull possible in these positions.



TERMINAL NUMBERS



Terminal numbers molded on housing.

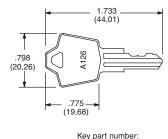
KEYING ------

OPTION CODE	KEYING OPTIONS	CODE NO. ON KEY	CODE NO. ON LOCK
J	1 PLASTIC ROUND HEAD KEY, 1 NICKEL PLATED BRASS KEY	YES	NO
2	2 NICKEL PLATED BRASS KEYS	YES	NO

NOTE: Keys available separately, see page M-26.

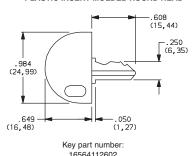
OPTION CODE	KEY COLOR		
NONE	NICKEL PLATED BRASS		
2	BLACK		

NICKEL PLATED BRASS KEY



Key part number: 115140126

NICKEL PLATED BRASS KEY WITH PLASTIC INSERT MOLDED ROUND HEAD



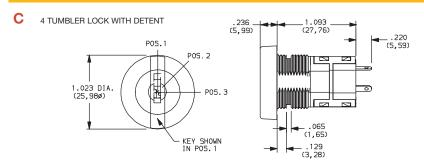
NOTE: Key head shape subject to change without notice.



Dimensions are shown: Inch (mm) Specifications and dimensions subject to change

Switchlock **V**

LOCK TYPE

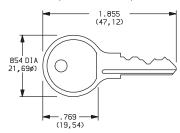


OPTION CODE	LOCK COLOR
2	BLACK



BRASS CONTROL KEY

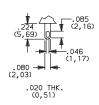
(Removes lock core)



Control key available separately, part number: 11630CKBYST

TERMINATIONS ---

03 SOLDER LUG WITH HOLE



.688 (17,46) .965 (24,51) WC WIRE LEAD

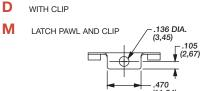


Black wire standard. other colors and lengths available, consult Customer Service Center. UL style 1015.

LOCK TYPE



3/4±24 UNS

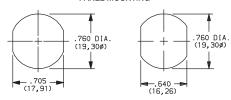


	.470 (11,94)
.500 — (12,70)	1.000 (25,40)
1.047 (26,59)	S Part No States
<u> </u>	.655 (16,62)

Clip part number: 906B00000

OPTION CODE	MOUNTING STYLE	PANEL THICKNESS
N, L	WITH NUT	.085105 (2,16-2,67)
D, M	WITH CLIP	.085105 (2,16-2,67)

PANEL MOUNTING



Models with latch pawl

Models without latch pawl



1.010 (25,65)

.125thk. (3,18)

Nut part number: 175050700

Third Angle

Dimensions are shown: Inch (mm) Specifications and dimensions subject to change

C&K BY Series

4 Tumbler Value Added Security Switchlocks

CONTACT MATERIAL



OPTION CODE	RoHS COMPLIANT*	RoHS COMPATIBLE*	CONTACT AND TERMINAL MATERIAL	RATING	
Q	YES	YES	SILVER 2	POWER	4 AMPS @ 125 V AC or 28 V DC; 2 AMPS @ 250 V AC (UL/CSA).
В	YES	YES	GOLD 1	LOW LEVEL/DRY CIRCUIT	0.4 VA MAX. @ 20 V AC or DC MAX
G	YES	YES	GOLD SILVER ³	LOW LEVEL/DRY CIRCUIT OR POWER	0.4 VA MAX. @ 20 V AC or DC MAX. or 4 AMPS @ 125 V AC or 28 V DC; 2 AMPS @ 250 V AC (UL/CSA)

^{*} Note: See Technical Data section of this catalog for RoHS compliant and compatible definitions and specifications.

All models \circ **N** \bullet with all options when ordered with 'G' or 'Q' contact material.

NOTE: 'G' contact material is equivalent to both 'B' and 'Q' contact materials.

AVAILABLE HARDWARE



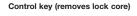
Key Code: A126 PART NO. (ONE KEY) 115140126

Material: Brass Finish: Nickel plate



Key Code: A126 PART NO. (ONE KEY) 16564112602 BLACK

Material: Brass Finish: Nickel plate 6/6 Nylon insert molded head





Key Code: 3434 PART NO. (ONE KEY) 11630CKBYST

Material: Brass Finish: None







¹ CONTACTS & TERMINALS: Copper, with gold plate over nickel plate.

² CONTACTS & TERMINALS: Copper, silver plated (standard with all termination options). ³ CONTACTS & TERMINALS: Copper, with gold plate over silver plate.